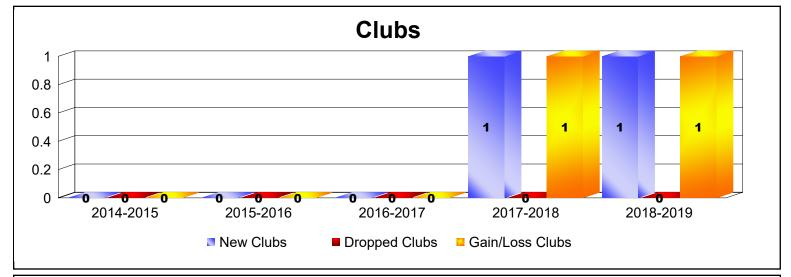
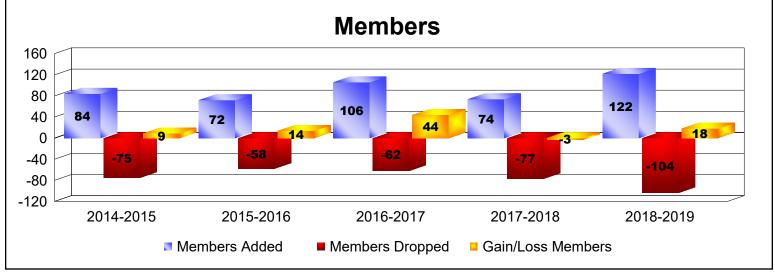
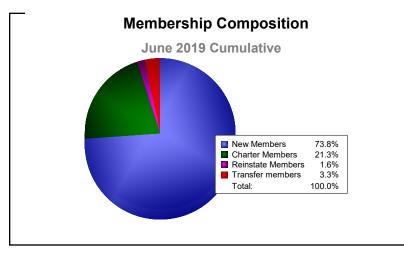
District 112 A

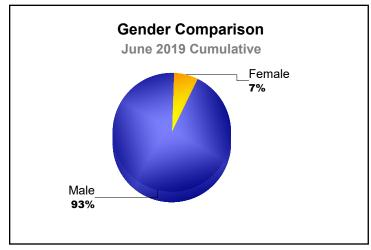
As of June 2019 Cumulative

Year	New Clubs	Dropped Clubs	Gain/ Loss Clubs	New Members	Charter Members	Reinstate Members	Transfer Members	Total Member Added	Total Members Dropped	Gain/ Loss Members
2014-2015	0	0	0	80	0	1	3	84	-75	9
2015-2016	0	0	0	68	0	2	2	72	-58	14
2016-2017	0	0	0	98	1	2	5	106	-62	44
2017-2018	1	0	1	48	26	0	0	74	-77	-3
2018-2019	1	0	1	90	26	2	4	122	-104	18
Average	0	0	0	77	11	1	3	92	-75	16









MBR0065 Page 1 of 1 10/23/2019 1:29:17PM